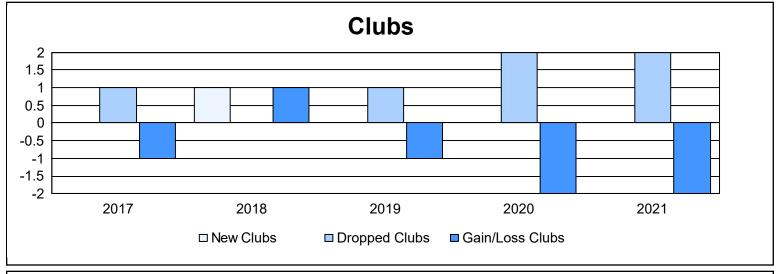
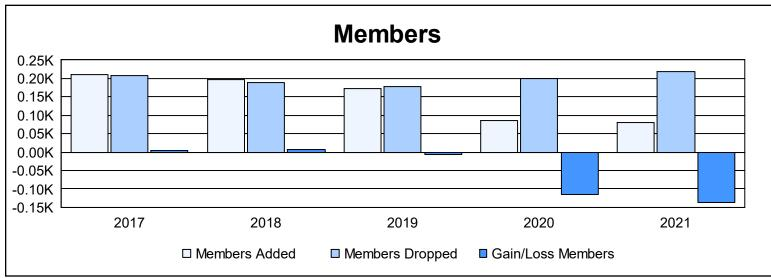
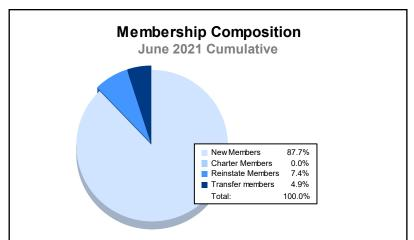
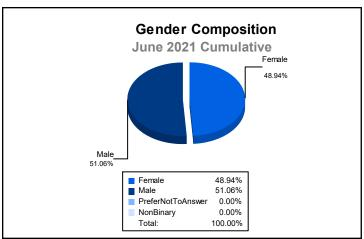
District LD 9 As of June 2021 Cumulative

Year	New Clubs	Dropped Clubs	Gain/ Loss Clubs	New Members	Charter Members	Reinstate Members	Transfer Members	Total Member Added	Total Members Dropped	Gain/ Loss Members
2016-2017	0	1	-1	204	1	3	2	210	207	3
2017-2018	1	0	1	157	28	6	6	197	190	7
2018-2019	0	1	-1	165	1	2	4	172	178	-6
2019-2020	0	2	-2	80	0	6	0	86	200	-114
2020-2021	0	2	-2	71	0	6	4	81	218	-137
Average	0	1	-1	135	6	5	3	149	199	-49









MBR0065 Page 2 of 2 5/10/2022 2:53:56AM